


2.6.3

- Pass percentage of students during the academic year 2022-23
- Certified copy of *Pass percentage of students during the academic year 2022-23* of affiliated SGB Amravati University Amravati (summer 2022-23)
- Scanned copies of the last page of the Tabulation Register of an affiliating university indicating the result statistics for the college pass percentage of students of the final year (final semester) of the programs (UG and PG)





Shri Shivaji Education Society, Amravati's Mahatma Fule Arts, Commerce and Sitaramji Chaudhari Science Mahavidyalaya,

Warud dist. Amravati (m.s.) 444906

ESTD : 1960 Ph.(Off.): 07229-232 002

NAAC Reaccredited with 'B' Grade with CGPA-2.24

President

Hon'ble

Principal

Founder President


Shri Harshvardhan P. Deshmukh

Dr. G. N. Chaudhari

Dr. Panjabrao alias Bhausaheb Deshmukh M.A., D. Phil., LL.B., Bar-at-Law

2.6.3 Pass percentage of Students during the year 2022-23

Year	Program Code	Program Name	Number of students appeared in the final year examination	Number of students passed in the final year examination	Percentage
	B.A	B.A-III	99	40	40.4
	B.COM	B.COM-III	184	92	50
	B.SC	B.Sc-III	174	85	48.85
	M.A(ECO)	M.A(ECO)-II	5	3	60
	M.A(MAR)	M.A(MAR)-II	42	37	88.1
	M.A(ENG)	M.A(ENG)-II	9	8	88.89
2022-23	M.A(POL)	M.A(POL)-II	34	16	47.06
	M.COM	M.COM-II	76	35	46.05
	M.SC (CHE)	M.SC (CHE)-II	26	12	46.15
	M.SC (CPS)	M.SC (CPS)-II	29	20	68.97
		Total	678	348	58.45
			Total Pass	Percentage 58.45 %	



Pass percentage of Students during the year 2022-23

Year	Program Code	Program Name	Number of students appeared in the final year examination	Number of students passed in the final year examination	Percentage
	B.A	B.A-III	99	40	40.4
	B.COM	B.COM-III	184	92	50
	B.SC	B.Sc-III	174	85	48.85
	M.A(ECO)	M.A(ECO)-II	5	3	60
	M.A(MAR)	M.A(MAR)-II	42	37	88.1
0000000	M.A(ENG)	M.A(ENG)-II	9	8	88.89
2022-23	M.A(POL)	M.A(POL)-II	34	16	47.06
	M.COM	M.COM-II	76	35	46.05
	M.SC (CHE)	M.SC (CHE)-II	26	12	46.15
	M.SC (CPS)	M.SC (CPS)-II	29	20	68.97
		Total	678	348	58.45
×		Tot	al Pass Percentag	e 58.45 %	



Principa Mahatme Pule Arts, Comm.& Sitaramii Chaudhari Science Mahavidyalaya Warud Dist. Amravati

AMRAVATI UNIVERSITY AMRAVATI- 444 602 (M.S)

Ph.No.2662206, 2662207, 2662208, 2662249, 2662358, 2551633. FAX NO.0721-2660949, 2662135, 2553905

website : www.sgbau.ac.in

GRAM : AMUNI

No. SGBAU/ 4/ 8/ /2023 Date: 8 .12.2023

Board of Examinations and Evaluation Sant Gadge Baba Amravati University

uation

To,

The Principal, Mahatma Fule Arts & Commerce and sitaramji Choudhari Science Mahavidyalaya, Warud Distt.-Amravati

Subject :- Request to issue a certificate copy of consolidated result of SGBAU Summer 2023 examinations of our college Reference :- Your letter No. 633/23, dated-5.12.2023

Sir,

With reference to your letter, it is to inform you that, the following statistical information of the students i.e. appeared to exam., no. of passes with passing % of students of your college of the course B.A., B.Com.B.Sc. M.A. and M.Sc. (Final year) of session 2022-23 is verified at office level and found correct.

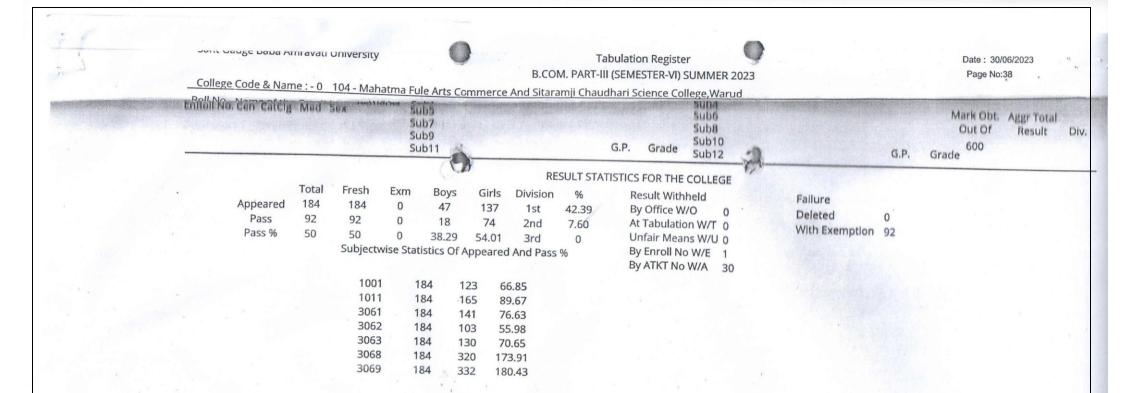
The said information is supplied only for N.A.A.C. purporse.

Year	Programme Code	Programme Name	No. of students appeared in the final year exams.	No. of students passed in the final year exams.	Passing %
2023	B.A.	B.A.	99	40	40.4
	B.Com.	B.Com.	184	92	50.00
	B.Sc.	B.Sc.	174	85	48.85
	M.A.(Eco.)	M.A.(Eco.) II	05	03	60.00
	M.A. (Mar.)	M.A. (Mar.) II	42	37	88.10
	M.A.(Eng.)	M.A.(Eng.) II	09	08	88.89
	M.A. (Pol.)	M.A. (Pol.) II	34	16	47.06
	M.Com.	M.Com.	76	35	46.05
	M.Sc.(CHE)	M.Sc.(CHE) II	26	12	46.15
	M.Sc.(CPS)	M.Sc.(CPS) II	29	20	68.97
		Fotal	678	348	58.45

College (Code & Nam	<u>e:-0</u>	104 - Mah	atma	Fule Arts (Commerce	B./ And Sitar	ADADTI	Tabulation Reg II(SEMESTER-VI audhari Science			W		Date : 01 Page No		H +/
	Name of the Cen CatClg	carraia	acc m	arks	Sub1 Sub3 Sub5 Sub7 Sub9 Sub11				G.P. Grad		Sub2 Sub4 Sub6 Sub8 Sub10 Sub12		G.P.	Mark Obt. Out Of 500 Grade	Aggr Total Result	Div.
	Appeared Pass	Total 99 40 40.40	Fresh 99 40 40.40 Subjectw	Exm 0 0 0 vise Sta	28 12 42.85	Girls 71 28 39.43 Appeared	Rt Division 1st 2nd 3rd I And Pass	% 27.27 13.13	ATISTICS FOR T Result V By Office At Tabul Unfair M By Enrol By ATKT	Vith e W/ latio lean l No	held /O 0 n W/T 1 ns W/U 0 W/E 0	Failu Dele With	0 1 58			
			1113 1025 1051 1001 1011 1052 1022 1023	7	7 99 99 91 53	48 67 7 10 53 53 76 76 68 74 26 49	5.56 7.61. 0.00 3.54 5.77 5.77 5.73 0.06 .18.				24					



Principal Mahatma Fule Arts, Comm.& Sitaramji Chaudhari Science Mahavidyalaya Warud Dist. Amravati





Principal

Mahatma Fule Arts, Comm.& Sitaramji Chaudhari Science Mahavidyalaya Warud Dist, Amravati

1001 English 1011 Marathi 1012 Hindi 1013 Supplementary English 1014 Urdu 1015 Sanskrit 1016 Pali & Prakrit 3061 Management Accounting 3062 Economics Of Development 3063 Company Law 3064 Process Business-II 3065 Co-operative Business-II 3066 Indian Insurance System-II 3067 Indian Banking System-II 3068 Internet & Www-II 3069 E-Commerce-II

Roll No.	Name of the	Candid	ate 14		e Arts Co	mmerce	And Sitar	amji Chaudha	ri Science College,Warud				1000
	Mother's Na b. Cen CatClg	me	Rem	Su					Sub2 Sub4 Sub6 Sub8 Sub10 Sub12		Mark Obt. 450	Aggr Total Result	Div.
	Appeared Pass Pass %	Total 174 85 48.85	Fresh 174 85 48.85 Subjectw	Exm 0 0 vise Stati	Boys 23 9 39.13 stics Of <i>i</i>	Girls 151 76 50.33 Appeared	Division 1st 2nd 3rd	0 % 41.95 6.89 0	TICS FOR THE COLLEGE Result Withheld By Office W/O 0 At Tabulation W/T 0 Unfair Means W/U 0 By Enroll No W/E 0 By ATKT No W/A 21	Failure Deleted 0 With Exemption 89	5		
			MTH PHY ETC CPS CHE BOT ZOO	8	31 . 34 . 9 31 . 33 .	49 6 23 6 7 7 78 5 49 5	0.25 0.49 7.65 7.78 9.54 2.69 6.24						а.



Mahatma Fule Arts, Comm.& Sitaramji Chaudhari Science Mahavidyalaya Warud Dist, Amravati

APC APICULTURE BCM BIOCHEMISTRY BFM BIO INFORMATICS BOT BOTANY BSP BIOLOGICAL TECH. & SPEC.PREP. BTC BIOTECHNOLOGY CHE CHEMISTRY CPA COMPUTER APPLICATION CPM COMPUTER MAINTAINANCE CPS COMPUTER SCIENCE CPV COMPUTER APPLICATION(VOCATIONAL) ETC ELECTRONICS (INSTRUMENTATION) EVS ENVIROMENTAL SCIENCE FIS FISHRIES FPT FOOD PROCESSING & TECHNOLOGY FRS FORENSIC SCIENCE FSC FOOD SCIENCE GOG GEOLOGY GOP GEOGRAPHY ICV INDUSTRIAL CHEMISTRY(VOCATIONAL) IFF INDUSTRIAL FISH & FISHERIES IFT INFORMATION TECHNOLOGY IMB INDUSTRIAL MICROBIOLOGY INC INDUSTRIAL CHEMISTRY INT INSTRUMENTATION MCB MICROBIOLOGY MTH MATHEMATICS PCH PETROCHEMICAL SCIENCE PHY PHYSICS SDT

Sant Gadge Bo College Cod				Fule Arts, (commerce &	Sitaramji Chau		Tabu CONOMICS) PART-II SEI 28 College, Warud.	lstion Regi MESTER-IV		Date 19-0 Psge No. 17	06-2023	
Roll No. EnRoll No.		the Candida Clg Med			Sub1 Sub3 Sub5					Sub2 Sub4 Sub6	Mark Obt.	Result Grp_Tot Remarks Cr_GIS	
•					Sub7 Sub9 Sub11			/		Sub8 Sub10 Sub12	. Tot-Crdt/Cgpa/cg-Gr	Sgpa/Credit/Gr Div	
Appeared Pass Pass- %	Total 5 3 60.00	Fresh 5 3 60.00	RESUL Exm 0 0 0.00	I STATISI Boys 0 0 0.00	ICS FOR TH Girls 5 3 60.00	E COLLEGE Division I II III	% 3 0 0	Result WithHeld By Office W/O At Tabulation W/T Unfair Means W/U By Enroll No W/E	0 0 0 0	Failure Deleted With Exemption	023 AM		
3121: 5/5 1	100.00%, 312				f Appeared A	und Pass % Cou 00.00%,	nts	By ATKT No W/A	0	902-2	Semester Zemester		



Mahatma Fule Arts, Comm.& Sitaramji Chaudhari Science Mahavidyalaya Warud Dist, Amravati

HU

	298 - CUIT OA BEL	University					M.A.(MA	rathi) part-ii semi	ation Regi STER-IV S		Date 19-06- Page No. 13	2023
College Co	de & Name:	0 104	Mahstma F	Fule Arts, Co	mmerce & S	itaramji Chaud	hari Science C	college, Warud				
Roll No.	Name of ti	he Candidat	e W/H								Mark Obt.	Result Grp_Tct
EnRoll No.		lg Med		arks	Sub1 Sub3 Sub5 Sub7 Sub9 Sub11					Sub2 Sub4 Sub6 Sub8 Sub10 Sub12	Tot-Crdt/Cgpa/cg-Gr	Remarks Cr_GIS Sgpa/Credit/Gr Div
and a second			RESUL	T STATISTI	CS FOR TH	E COLLEGE					· · ·	
Appeared Pass Pass- %	Total 42 37 88.10	Fresh 42 37 88.10	Exm 0 0 0.00	Boys 11 9 81.82	Girls 31 28 90.32	Division I II III	% 26 0	Result WithHeld By Office W/O At Tabulation W/T Unfair Means W/U By Enroll No W/E By ATKT No W/A	0 0 0 0 1	Failure Deleted With Exemptio	1 - rollomo	
						and Pass % Cou 38/42 90.48%,	nts			2		
2331.35						CARGARIAN CONTRACT					Sax Frominas?	
							and a state	त्रामजी होंग्रे कार्यान महा		Mal	hatma Fule Arts, Comm.8 haudhari Science Mahav Warud Dist, Amrava	k Sitaramji idyalaya ati

College Cod	e & Name:	0 104	Mahatma	Fule Arts, C	ommerce é	: Sitaramji Ch			ih) Part-II se	ibulation I MESTER-	-	2.1			Date 28-06- Page No. 8	2023	
toll No. InRoll No.	Cen Cat(the Candida	Sex Ren	narks	Sub1 Sub3 Sub5 Sub7 Sub9 Sub11				1		Sub2 Sub4 Sub6 Sub8 Sub10 Sub12				Mark Obt. -Crdt/Cgpa/cg-Gr	Result Grp_Tot Remarks Cr_GIS Sgpa/Cred Div	lit/Gr
20547 6104823		JANESHRA 04 E		B	2231 2233	37 49		19 19	р 'В+	4 0 7 0	10 2232 10 2234		49 41	19 19	B+ 7 C 5	O 10 O 10 6.60	PASS 252 20
									and an other states of the states of the	Din Me	rks (1):- 8.40/	2383.0	191. 6 MA / 10	~ ~	6.90	-	I
20550	SNEHAL	ONKARR	AO YAWI	LKAR	2231	40	/	19	N MRAI	5 0	10 2232	2:14-0	(2):- 6.00 / 20, 61	G-0 19	(3):- 6.60 / 20/G- 0 A. 8	(4):- 6.607 O 10	20/G-0 PASS
5104933	104 01	04 E	Ł		2233	es J	13	19		8.0	10 2234	4	40	19	C 5	O 10 7.20	280
						XI	Alternation of the second	(Internet)	SM.	Div Ma	rks (1):- 7.80/	2 VG-0	(2):- 6.60 / 20/	G-0	(3):-7.80/20/G-0	(4):- 7.20/	20/G-0
20551 04158		DASHRAT	fhi kam F	BLEY	2231 2233	XMP AA XMF 35	-05 	19 19		00	10 2232 10 2234	XMP XMF	24 32	19 18	F 0 P 4	0 10 0 10 3.60	FAIL. 165 20
						H.	13			Div Ma	rks (1):+ 0.007	2 /G- 0	(2):- 0.00 / 20/	G-0	0.00 (3):- 0.00 / 20/G- 0	(4):- 3.607	20/G- 0
						HE COLLEGE	alla >	No I	/19 83	7.36	100						
ppeared	Total	Fresh	Exm 0	Boys	Girls 8	Division I	140	Alter and	sult WithHeld	and and and	M. My	7s hre		1.			
Pass Pass- %	8 88.89	8 82.89	0 0.00	1 100.00	7 87.50	п ш	000	At	Office W/O Tabulation W/T fair Means W/U Enroll No W/E	0	and a second sec	> leted N th Exemp	0 tion 1				
		Su	bjectwise	Statistice Of	Appeared	And Pass % Co	ounts	By	ATKT No W/A	2							
2231: 8/9 8	3.89%, 2232	8/9 88.89%	6, 2233: 9/	9 100.00%, 2	234: 9/9 10	0.00%,			Se Se	- Caral					Princip Fule Arts, C	bal	

18

7

H Tabulation Register 16-08-2023 Date Sant Gadge Baba Amravati University M.A. (POLITICAL SCIENCE) PART-II SEMESTER-IV Summer 2023 Page No. 25 0 104 Mahatma Fule Arts, Commerce & Sitaramji Chaudhari Science College, Warud College Code & Name: Mark Obt. Result Name of the Candidate W/H Roll No. Sub2 Rennerks Cen CatClg Med Sex Remarks Sub1 Sub4 EnRoll No. Sepa/Credit/Gr Sub3 Subó Sub5 Sub8 Div Sub7 LINK Sub10 Sub9 Sub12 FAIL Sub11 0 10 B 6 20 XMF 47 10 2392 0 F Ó. O 10 20 C 5 XMP 06 20 2391 XMF 42 SUSHILA MUNNA PANDHARAME 10 2396 218 5 0 C 20735 20 XMLF 43 2394 1815966 5.20 20 104 0104 M F 0.00 (4):- 5.20/ 20/G-0 (3):- 5.20 / 20/G- 0 (2):+ 5.60* / 20/G+ 0 Div Marks (1):- 7.80 / 20/G-0 FAIL p Ő 10 4 20 XMF 32 10 2392 O F 0 0 10 C 5 20 20 XMP 00 XMF 40 SWARNIMA SUDHAKARRAO THETE 2391 10 2396 196 6 0 B 20736 20 XMF 44 2304 18104286 5.00 20 0104 M F 104 0:00 (2):-5.60*/20/G-0 (3):-5.00/20/G-0 (4):-5.00/20/G-0 Div Marks (1):- 8.60/ 20/G-0 FAIL O 10 0 F 19 XMP AA 10 2392 F 0 0 O 10 19 F 0 XMP AA 19 UJWALA PRABHAKAR GHORPADE 2391 XMP AA 10 2396 76 0 0 F 20737 19 MAP AA 2394 15104331 2.00 20 104 0104 M F 0.00 (3):-4.80/20/G-0 (4):-2.00/20/G-0 (2):- 5.40/ 20/G-0 Div Marks (1):- 7.40/ 20/G-0 PASS O 10 B+ 7 20 55 10 2392 P 4 0 0 10 C 5 20 20 33 40 2391 10 2396 VAISHALL JAGDISH SHENDRE 251 0 R+ 7 20738 20 53 2394 1815976 6.60 20 104 0104 M F I-D 7.60 (2):- 8.00 / 20/G- 0 (3):- 7.20 / 20/G- 0 (4):- 6.60 / 20/G- 0 Div Marks (1):- 8.60 / 20/G-0 RESULT STATISTICS FOR THE COLLEGE Failure Result WithHeld % Division Girls Boys 0 Exm Fresh Deleted Total By Office W/O 0 5 T 30 4 18 With Exemption 0 34 34 At Tabulation W/T Appeared Ô II 14 2 16 0 Unfair Means W/U 16 Pass S SIMI III 0 45.67 50.00 47.06 0.00 By Enroll No W/E 47.06 Pass- % BY ATKT NO WAS Principat Subjectwise Statistice Of Appeared And Pass % Counts 69 Mahatma Fule Arts, Comm.& Sitaramji 2391: 17/34 50.00%, 2392: 26/34 76.47%, 2394: 28/34 82.35%, 2396: 25/34 73.53%, Chaudhari Science Mahavidyalaya Warud Dist. Amravati And Tables 7205 Delirical Asthronoin 2895 International Law An

MII.

College Co	de & Name:	0 104	Mshatma	Fule Arts,	Commerce &	t Sitaramji Cha	udhari Sci	ience C	ollege, Warud.							Page No. 70	
Roll No. EnRoll No.		the Candid Clg Med	ste W/F Sex Rem		Sub1 Sub3 Sub5 Sub7 Sub9							Sub2 Sub4 Sub6 Sub8 Sub8 Sub10				lark Obř. Grdt/Ceps/ce-Gr	Result Grp_Tot Remarks Cr_GIS Sgpa/Credit/Gr
22887 18104422		AGESHRJ	NO LUNGE		Sub11 4031 4036	XMP 30 XMF 38		12 12			4 5	Sub12 4035 4037	XM.F XM.P	43 16	13 14	B 6 F 0	Div FAIL 178
											Div Mark	s (1):- 8.00/	20/G- 0	(2):- 5.75	*/ 20/G-0	0.00 (3):- 0.00 / 20/G- 0	3.75 20 (4):- 3.75/ 20/G- 0
22888 18104525	VRUSH4		HAU CHOI F	BITKAR	4031 4036	XMF 38 XMF 39		14 13		CC	5 5	4035 4037	XMF XMP	40 20	13 13	C 5 F 0	FAIL 190 3.75 20
22889	YOGESH	FIGNOR	AOBARA	CHE A D	4031	XMP 25	1 5			9		cs (1):- 7.75			0/20/G-0	(3):- 7.50 / 20/G- 0	(4):- 3.75/ 20/G-0
17104377		04 E	M	AAAA	4036	XMP AA		13 13		F	0 0 Div Marky	4035 4037	XMF XMP	35 18 (2):- 0.00	12 13 / 20/G- 0	P 4 F 0 0.00 (3):-4.75*/20/G-0	FAIL 129 1.00 20 (4):- 1.00/ 20/G- 0
22890 8104416		ZALKUK 04 E	umare F		4031 4036	XMF 39 XMF 43		12 13	149	c	5 6	4035 4037	XM.F XM.P	32 19	13 12	P 4 F 0	FAIL 183 3.75 20
			ר חופצק	STATICI	זרב שרום זיו	HE COLLEGE					Div Mark	s (1):- 8.50/	20/G- 0	(2):- 6.7.	5/ 20/G-0	0.00 (3):- 0.00 / 20/G- 0	(4):- 3.75/ 20/G- 0
	Total	Fresh	Exm	Boys	Girls	Division	%		Realt WithH	eld			Failure				
Appeared Pats Pats- %	76 35 46.05	76 35 46.05	0 0.00	16 3 18.75	60 32 53.33	I II III	17 0 0		By Office W/(At Tabulation Unfair Means By Enroll No	W/T W/U	000		Deleted With Exemp		0 41	*	20
4031: 54/7	671.05%, 40					And Pess % Cou 56/76 73.68%,	nts		By Erroll No By ATKT No	WIA	1-	al			Blab	Pri	neipa s, Comm.& Sitaram nce Mahavidyalaya

College Cod	le & Name:	0 104	Mahstma Fi	ile Arts, Co	mmerce,Sits	aram Choudhar	i Science (Callege, W	Tanud								
Roll No.	Name of th	ne Candidat							<u> </u>							M	lark Obt.
EnRoll No.	Cen CatC	lg Med	Sex Rema	rks	Sub1 Sub3 Sub5 Sub7 Sub9 Sub11						នា នា នា នា	b2 b4 b5 b8 b10 b12	Es	m D+A+U=Total Credit		Div	
25045		AVI SANJA	YRAO		2141	XMLF 33	**************************************	20	CD	5	214			20 20	CD 5 F 0	X.	
18104730	KAWANI 104 0 1		F		2145 3007	XMF 35 XMF		20 89	cc		AB 9 30	Carl and a second second		89	FO	AB 9	372
																. 5.	5
			-3						and the second street on the second				21			0.00	
															and decine	and the second second second second	
							Div Ma	rks (1):-	8.27 / 25/G-0	(2):- 6.9	12 / 26/G-0	(3):- 5.08/1	26/G-0	(4):- 5.15 / 21/G-0	(Min/Obt-	Cr/+Gis):- 10	4/ 99/99
25047	VAISHN	AVI SURE	DRA WAI	NKHADE	2141	24	1	20	DD	(2):- 6.9 4	214	2	34	16(3(20))	CD 5	Cr/+Gis):- 1(41 991 99
25047 18104880			A MARTIN	NKHADE	2145	24 35	1	20 20	sh Ankali	4	21/21	2	1	1612020	s in	1900 - 1900 1900 - 1900 - 1900 1900 - 1900 - 1900	
	VAISHN/		ndra wai F	NKHADE			1	20	DD	4	214	2	34	16(3(20))	CD 5	AA 10	383
			A MARTIN	NKHADE	2145		1	20 20	DD	4	21/21	2	34	1 4 () 20 20 54	CD 5	1900 - 1900 1900 - 1900 - 1900 1900 - 1900 - 1900	383
			A MARTIN	NKHADE	2145		1000	20 20 93	CC CC	4	21/21	2	34 23 26	20 20 94	CD 5	01 AA 5. 688 b	383 26 I
			F		2145 3007	35	Div Mark	20 20 93	CC CC	4	214 219 AA 10 30	2 3 8	34 23 26	20 20 94	CD 5 DD 4	01 AA 5. 688 b	383 26 I
			F		2145 3007		Div Mark	20 20 93	CC CC	4	214 219 AA 10 30	2 3 8	34 23 26	20 20 94	CD 5 DD 4	01 AA 5. 688 b	383 26 I
			F		2145 3007	35	Div Mark	20 20 93 s (1):- 8.1	CC CC	4	214 219 AA 10 30	2 3 8	34 23 26	20 20 94	CD 5 DD 4	01 AA 5. 688 b	383 26 I
	104 0 1	04 E	F RESULT	STATISI Boys 2	2145 3007 ICS FOR TI Girls 24	35 HE COLLEGE Division I	Div Mark	20 20 93 s (1):- 8:	DD cc 35 / 26/G-0 (2) Result WithHeld By Office W/O	4 6):- 6.54 0	214 219 AA 10 30	2 33 (3):- 6.15 / 26 Failure Deleted	34 23 /G- 0	20 20 54 (4):- 5.96/ 26/G-0 (CD 5 DD 4	01 AA 5. 688 b	383 26 I
18104880	104 0 l	04 E Fresh	F RESULI Exm	STATISI Boys	2145 3007 ICS FOR TI Girls	35 HE COLLEGE Division	Div Mark	20 20 93 s (1):- 8 (DD cc 35/25/G-0 (2) Result WithHeld	4 6 0:- 6.54 0 0	214 219 AA 10 30	2 33 (3):- 6.15 / 26 Failure	34 23 /G- 0	20 20 54 (4):- 5.96/ 26/G-0	CD 5 DD 4	01 AA 5. 688 b	383 26 I

2141: 17/26 65.38%, 2142: 25/26 96.15%, 2145: 24/26 92.31%, 2153: 17/26 65.38%, 3007: 26/26 100.00%, 3008: 26/26 100.00%,

मानाराम्

Principal Mahatma Fule Arts, Comm.& Sitaramji Chaudhari Science Mahavidyalaya Warud Dist. Amravati

11

1

1111

S	ant Gedge Beb	a Americani	Tiningrathy										
	College Code				isle Arts Co	Traberta Site	M. SC. rem Choudheri :		Tabailatine Re TER SCIENCE) SEMESTER-IV (CE Some Wound		Thate 20-00 Page Din. g	5-2023	iii
	loli No. InRoli No.		ne Candidati Ig Idded S	e WH		Skibil Skibil Skibil			arangoo, 94 eti 1201	Sub2 Sub4	bikerk: (Jos.	Tennik Gry Det Nortanius	Landard Contraction
						Sub7 Sub9 Sub11			1.	Sub5 Sub5 Sub10 Sub12	Tue-OrderOppering-Or	Gr_GBS SeguerConnector Div	
				RESULT	STATIST	ICS FOR TH	E COLLEGE				анан байл ангрийн нигий байн нь түүдүүлэн бөрөгөн байлагаан алтан бүрэгэн бай. Х		
1	ppeared Pass	Total 29 20		Eann O O	Hoyrs 3 1	Girls 3 26 19	Division I U	96 15 0	Rossic WithBasic By Citics W/O 0 At Telesleton W/T 0	Failure Delated : With Eastrophics	0		
• •	Pass- 14	68.97	68.97	0.00	83.33	73.08	III	0	Unizir Meens W/U 0 By Ezrell No W/E 0				
			Su	ibjectwise (Rottistice ()	f Appeared A	ind Pass % Cola	ĊS .	By Excell No W/E 0 By AIRT No W/A 1				iz
			Su	ibjectwise (Rottistice ()	f Appeared A	ind Pass % Cola	ĊS .	By Empli No W/E 0				
			Su	ibjectwise (Rottistice ()	f Appeared A	ind Pass % Cola	ĊS .	By Excell No W/E 0 By AIRT No W/A 1				
			Su	ibjectwise (Rottistice ()	f Appeared A	ind Pass % Cola	ĊS .	By Excell No W/E 0 By AIRT No W/A 1				
			Su 12: 23/29 74	ibjectwise (Rottistice ()	f Appeared A	ind Pass % Cola	ĊS .	By Excell No W/E 0 By AIRT No W/A 1		AD	>	and Summer